



## **BOARD AND BATTEN METAL SIDING**

Standard 12" Wide Board Coverage With 2" Batten Available Materials: Aluminum, Steel Available Finishes: PVDF, SMP Painted

### **SPECIFICATIONS:**

**Profile Type: Board And Batten Metal Siding** 

**Panel Width:** 

12" Coverage, BB-12.0® Standard: **Custom:** 10" - 25" Coverage Warranty: 40 year limited\*

**Available Gauges: Panel Height:** 3/4"

**Batten Width:** 2" Substrate: AZ 50 (Aka Galvalume/Zincalume)

24

Aluminum Finishes: **PVDF** Resin Based

**Fasteners:** Concealed Panel Length: 30' Maximum

Installation: Horizontal or Vertical Installation

BB-10.0 = 10" Coverage BB-12.0 = 12" Coverage BB-14.0 = 14" Coverage BB-16.0 = 16" Coverage BB-18.0 = 18" Coverage BB-20.0 = 20" Coverage

### **TESTING AND APPROVALS:**


### **APPLIES TO THE FOLLOWING COLORS/FINISHES:**

- Almond
- Ash Grav
- · Bone White
- Burnished Slate
- Champagnet
- Charcoal Gray
- Classic Green
- Colonial Red
- Copper Penny†
- Dark Bronze
- Desert Tan
- Dolphin Gray
- Dove Gray Gun Metal Gray

- Mansard Brown
- Matte Black
- Medium Bronze
- Regal Blue
- Regal Red
- Regal White
- Royal Blue
- Sandstone Silver Metallic†
- Slate Blue
- Slate Gray
- Terra Cotta
- Zinc Metallic†

† This material is batch sensitive and directional. Do not mix batches or coil lots. Premium Colors. Slightly higher price.


### **PROFILE:**



Colors represented on this profile sheet may not match actual material. All colors should be verified using an actual metal color sample.

<sup>\*</sup>Limited warranty. Please review prior to purchase.

<sup>\*</sup>BB-12.0 & BB-20.0 will be the most cost effective panel widths.





# BOARD AND BATTEN METAL SIDING

Standard 12" Wide Board Coverage With 2" Batten Available Materials: Aluminum, Steel Available Finishes: PVDF, SMP Painted

### **TESTING AND APPROVALS:**

#### **SPECIFICATIONS:**

**Profile Type:**Board And Batten Metal Siding

Panel Width:

**Panel Height:** 

**Batten Width:** 

Standard: 12" Coverage, BB-12.0°
Custom: 10" - 25" Coverage
Warranty: 40 year limited\*
Available Gauges: 24, 26

3/4"

**Substrate:** AZ 50 (Aka Galvalume/Zincalume) **Finishes:** SMP Paint Finish

Fasteners: Concealed Panel Length: 30' Maximum

**Installation:** Horizontal or Vertical Installation

BB-10.0 = 10" Coverage BB-12.0 = 12" Coverage

BB-14.0 = 14" Coverage BB-16.0 = 16" Coverage


BB-18.0 = 18" Coverage

BB-20.0 = 20" Coverage

### **APPLIES TO THE FOLLOWING COLORS/FINISHES:**

- Antique Rustic
- Country Red
- Desert Beige
- Emerald Green
- Koko Brown
- Light Gray
- Light Stone
- Polar White
- Sahara Tan
- Steel Gray

### **PROFILE:**



Colors represented on this profile sheet may not match actual material. All colors should be verified using an actual metal color sample.

4218-22

<sup>\*</sup>Limited warranty. Please review prior to purchase.

<sup>\*</sup>BB-12.0 & BB-20.0 will be the most cost effective panel widths.





## **BOARD AND BATTEN METAL SIDING**

Standard 12" Wide Board Coverage With 2" Batten Available Materials: Aluminum, Steel Available Finishes: PVDF, SMP Painted

#### **SPECIFICATIONS:**

**Profile Type: Board And Batten Metal Siding** 

**Panel Width:** 

Standard: 12" Coverage, BB-12.0® **Custom:** 10" - 25" Coverage Warranty: 40 year limited\* **Available Gauges:** .032 (Aluminum) **Panel Height:** 3/4"

2"

**Batten Width:** Substrate: Aluminum Finishes: **PVDF** Resin Based **Fasteners:** Concealed **Panel Length:** 30' Maximum

Horizontal or Vertical Installation Installation:

\*Limited warranty. Please review prior to purchase.

BB-10.0 = 10" Coverage

BB-12.0 = 12" Coverage

BB-14.0 = 14" Coverage

BB-16.0 = 16" Coverage

BB-18.0 = 18" Coverage

BB-20.0 = 20" Coverage

### **TESTING AND APPROVALS:**

### **APPLIES TO THE FOLLOWING COLORS/FINISHES:**

- · Aluminum (Mill Finish)
- Charcoal Gray
- Dark Bronze
- Fresh Rust
- · Matte Black
- Regal White
- Sierra Tan

### **PROFILE:**

COVERAGE 10" TO 25" 5/16"

Colors represented on this profile sheet may not match actual material. All colors should be verified using an actual metal color sample.

<sup>\*</sup>BB-12.0 & BB-20.0 will be the most cost effective panel widths.



**BOARD & BATTEN WALL PANEL** 

### Standard 12" Wide Board Coverage With 2" Batten Available Finishes: PVDF, SMP Painted

### **SPECIFICATIONS:**

Finishes You've Never Seen Before®

**Profile Type: Board And Batten Metal Siding** 

**Panel Width:** 

Standard: 12" Coverage, BB-12.0® **Custom:** 10" - 25" Coverage 40 year limited\* Warranty: **Available Gauges:** .032 (Aluminum) **Panel Height:** 3/4"

**Batten Width:** 

Substrate: Aluminum Finishes: **PVDF** Resin Based **Fasteners:** Concealed **Panel Length:** 30' Maximum

Horizontal or Vertical Installation Installation:

BB-10.0 = 10" Coverage

BB-12.0 = 12" Coverage

BB-14.0 = 14" Coverage

BB-16.0 = 16" Coverage

BB-18.0 = 18" Coverage

BB-20.0 = 20" Coverage

### **TESTING AND APPROVALS:**

### **APPLIES TO THE FOLLOWING COLORS/FINISHES:**


- · Aged Patina
- Ash Gray

2"

- · Colonial Red
- Copper Metallic
- Dove Gray
- Evergreen
- Hartford Green
- Mansard Brown

- Medium Bronze
- Pre-Weathered Galvalume
- Regal Blue
- Regal Red

### **PROFILE:**



Colors represented on this profile sheet may not match actual material. All colors should be verified using an actual metal color sample.

<sup>\*</sup>Limited warranty. Please review prior to purchase.

<sup>\*</sup>BB-12.0 & BB-20.0 will be the most cost effective panel widths.